Creating Pathways for All

Presented by CTE Task Group



Making the Connection


- Connect all aspect of education (teachers, counselors, administrators, staff...) to find one common purpose, to educate our students to reach their goal in achieving higher education or joining the workforce.
- Working together in a collaborative form to bridge learning across the educational grid (ESL, Academic, CTE, Students with Disabilities...)

Bottom line, where do you fit in?

How to Create a Pathway

- Look at the target group
- Evaluate the needs or goals
- Put ideas together

Concepts were developed



How to Create a Pathway

- Look at the target group
- Evaluate the needs or goals
- Put ideas together
- Create the draft and collaborate
- Revise Revise Revise



Higher Education

Where does your accountability start?

Bottom line:

Employment

Money is no longer ADA driven Accountability

Apprenticeship =

Certificate of Completion Teachers: Your job doesn't stop here

Passing Final Exam - Com Need to take ownership of student outcome

Employment Preparation Skills

Progress within Program (Benc Teachers: Student are now attached to your hip

CTE Program Assessment & Evaluation

Counselors: Anywhere and everywhere on the steps

Post Secondary and/or CTE Orientation

Basic Skills (Math & English) / Learning Habits (If needed)

Post Secondary Entrance Assessment

Work, GED/High School Diploma or ESL

Staff: the first contact with the student


ESL/Citizenship

Higher Education

What's missing...?

Overcoming Barriers

- Lack of goals, motivations, belief in self-worth
- Lack of financial & childcare support
- Transportation
- Scheduling conflicts



Certificate of Completion

Passing Final Exam - Completer

Employment Preparation Skills

Progress within Program (Benchmarks)

CTE Program Assessment & Evaluation

Post Secondary and/or CTE Orientation

Basic Skills (Math & English) / Learning Habits (If needed)

Post Secondary Entrance Assessment

Work, GED/High School Diploma or ESL VESL (if needed)

ESL/Citizenship

Employment

Transition Programs

- Develop & enhance soft skills
- Understanding the norms of academic community
- Develop conceptual/critical thinking skills
- Develop basic writing & technology skills
- Develop effective communication & writing skills
- Develop effective learning strategies & study skills
- Fatigue due to long work days
- Cultural difference & expectation

Creating Pathways for Programs

Depending on the program pathways

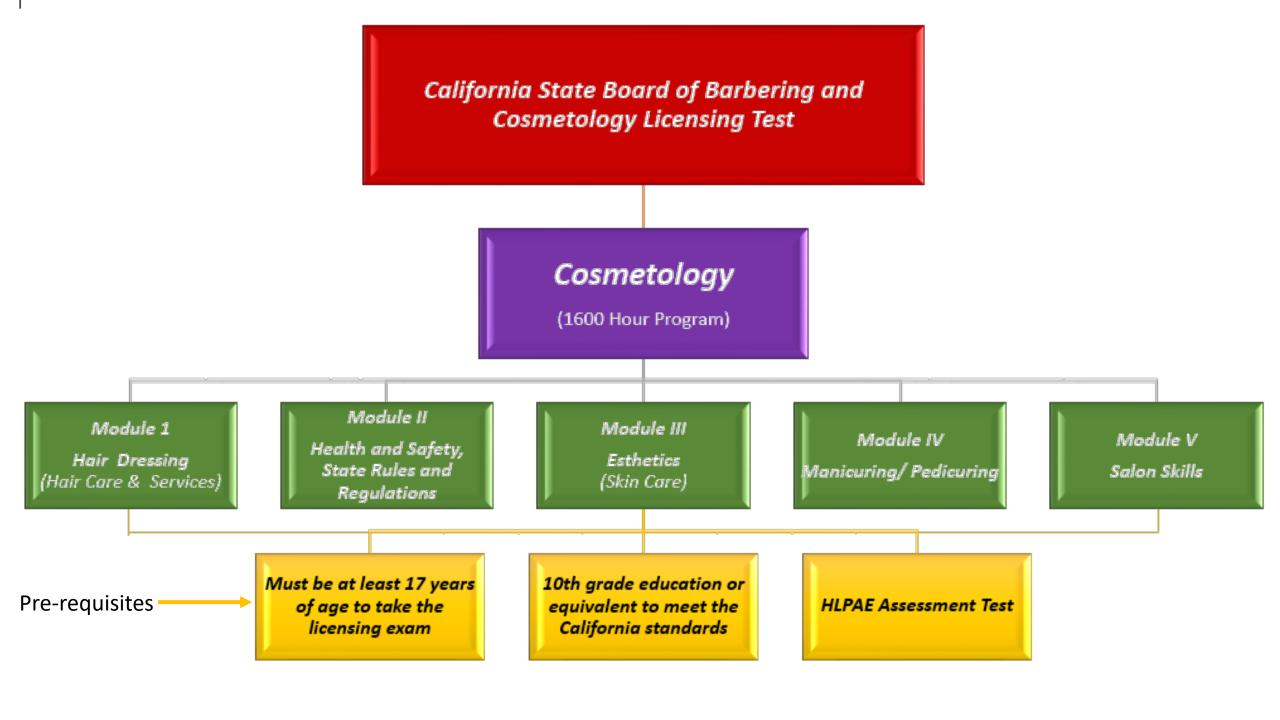
- With no designated path
- With designated path step by step/class by class

No designated path, same result Accountability – Employment Higher Education

Administrative Assistant Pre-requisite:

- Minimum typing speed -30 wpm
- Passing score on Adult School assessment
- Completion of Business
 Careers assessment
- Basic computer knowledge





Questions...







Free On-line Apps









plickers

PLICKERS IS A POWERFULLY SIMPLE TOOL THAT LETS TEACHERS COLLECT REAL-TIME FORMATIVE ASSESSMENT DATA WITHOUT THE NEED FOR MOBILE DEVICES.

Plickers.com

Google keep

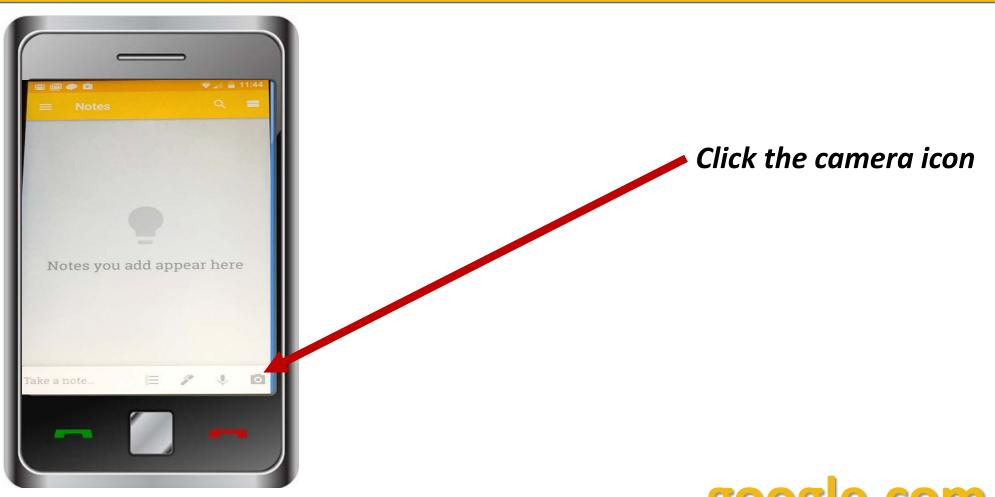


Google Keep is a note taking application developed by Google. Capture what's on your mind, add notes, lists, photos, and audio to Keep

google.com/keep

Google keep





google.com/keep

Google Slides



Create a new presentation and edit with others at the same time. Get stuff done with or without an internet connection. Use **Slides** to edit PowerPoint files.

google.com/slide

edmodo



Edmodo is dedicated to connecting all learners with the people and resources they need to reach their full potential.

edmodo.com



Seesaw is a student-driven digital portfolio that empowers students of any age to independently document what they are learning at school and share it with their teachers, parents, classmates, and even the world.

SEESAW.ME

Claudia Sanchez, CTE Instructor

Pomona Adult and Career Education

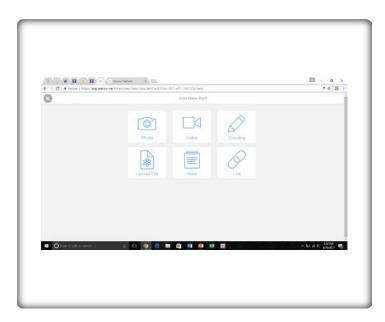


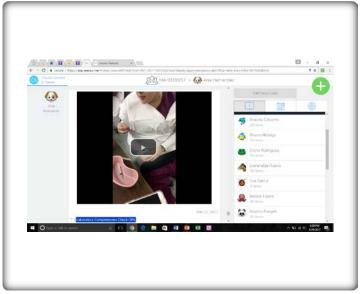
01

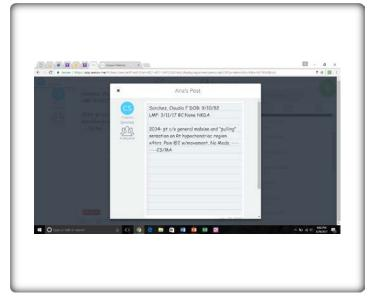
Digital Portfolios for any classroom.

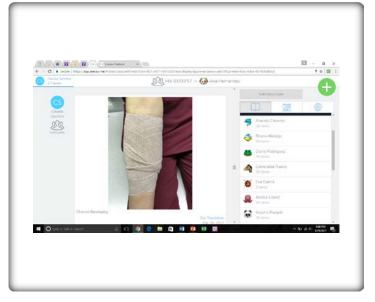
02

Seesaw saves you time on organization and parent communication, makes formative assessment easy, and provides a safe place to teach 21st Century skills.









CAPTURE STUDENT LEARNING IN ANY FORM



WHY SHOULD I USE SEESAW IN MY CLASSROOM?

- Because it clones me!...seriously ☺
- It is SUPER EASY to use!
- It makes learning fun and interactive for my students!
- I can provide real time feedback and assess student learning in various "smarts" methodologies.

http://web.seesaw.me/

LIVE DEMONSTRATION





Did you know...

- You can download a free condensed version of Microsoft One Drive Live with its latest software and 5g of mernory.
- Have access to...
 - Microsoft Word
 - Microsoft Excel
 - Microsoft PowerPoint
- Cloud based, so access from anywhere any time with internet connection





















Questions



















Thank you for your participation

